GUIDELINE ON PROGRAMME DIVERSIFICATION AND ADDRESSING THE NATIONAL TRAINING NEEDS

Ministry of Higher Education 2020

CONTENTS

1. National Training Needs Requirement

2. Requirement by representation in higher education and training and labour market situation

- 2.1 Snapshot of foreign employment in the country 2013-2019
- 2.2 Snapshot of programmes offered by higher education institutions by field of study

2.3 Snapshot of student enrollment in higher education by field of study (current enrollment)

2.4 Snapshot of student interest by field of study (based on a study conducted in 2020)

- 2.5 Student requests for higher education loan by field of study (2018/2019)
- 3. Requirement by field of study
 - 3.1 Agriculture, Forestry, Fisheries and Veterinary
 - 3.2 Arts and Humanities
 - 3.3 Business, Administration and Law
 - 3.4 Education
 - 3.5 Engineering, Manufacturing and Construction
 - 3.6 Health and Welfare
 - 3.7 Information and Communication Technologies
 - 3.8 Library, information and archival studies
 - 3.9 Natural Sciences, Mathematics and Statistics
 - 3.10 Services
 - 3.11 Social Sciences, Journalism and Information
 - 3.12 Work skills

4. Scope for programme diversification and addressing national training needs

PAGE 2

1.NATIONAL TRAINING NEEDS

Results is based on a nationwide assessment done in January 2019 by the Ministry of Higher Education to determine the national training needs

Field classification is based on International Standard Classification of Education (ISCED) by UNESCO

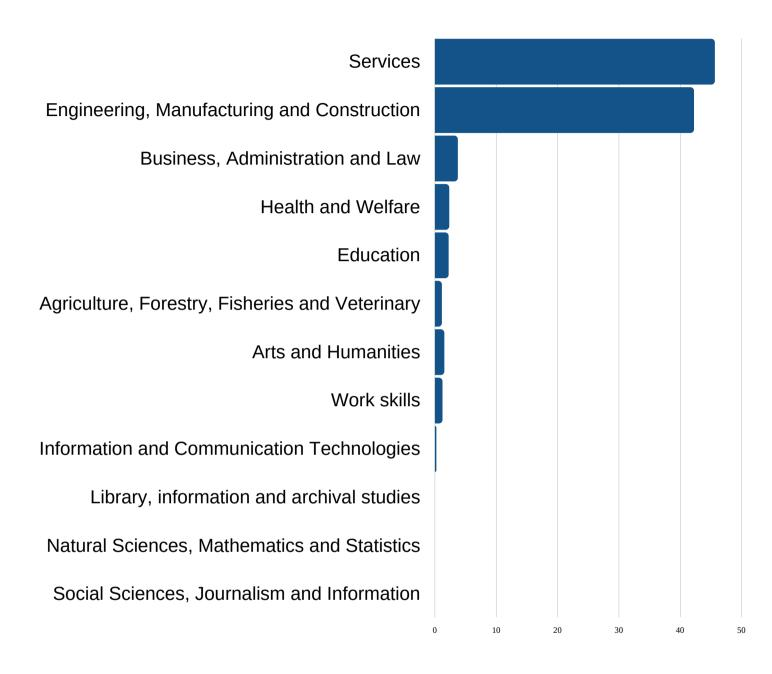
#	MAIN FIELD	FIELD OF EDUCATION AND TRAINING	ISCED CODE
1	Education	Education science	0111
2		Teacher training for children with special needs	0113
3		Teacher training with subject specialization	0114
4	Arts and	Audio-visual techniques and media production	0211
5	Humanities	Fashion, interior and industrial design	0212
6		Fine arts	0213
7		Handicrafts	0214 0215
8		Music and performing arts	
9 10		Religion and theology	0221
11		History and archeology Philosophy and ethics	0222
12			0223
13		Language acquisition Literature and linguistics	0232
14	Social Sciences,	Economics	0311
15	Journalism and	Political science and civics	0312
16	Information	Psychology	0313
17	monitation	Sociology and cultural studies	0314
18		Journalism and reporting	0321
19		Library, information and archival studies	0322
20	Business,	Accounting and taxation	0411
21	Administration	Finance, banking and insurance	0412
22	and Law	Specialisms in management and administration	0413
23	19 19 19 19 19 19 19 19 19 19 19 19 19 1	Wholesale and retail trade	0416
24		Specialisms in Law	0421
25	Natural Sciences,	Biology	0511
26	Mathematics and	Biochemistry	0512
27	Statistics	Environmental science	0521
28		Chemistry	0531
29		Earth science	0532
30		Physics	0533
31		Mathematics	0541
32		Statistics	0542
-	Information and	Database and network design and administration	0612
34	Communication	Software and applications development and analysis	0613
35	Engineering,	Chemical engineering and processes	0711
36		Environment protection technology	0712
37	and Construction	Electricity and energy	0713
38		Electronics and automation	0714
39		Mechanics and metal trades	0715
40		Motor vehicles, ships and aircrafts	0716
41		Food processing	0721
42		Materials (glass, paper, plastic and wood)	0722
43		Architecture and town planning	0731
44	A suite da una	Building and civil engineering	0732
45 46	Agriculture, Forestry,	Crop and livestock production Horticulture	0811 0812
_	and a state of the		
_	Fisheries and	Forestry	0821
	Veterinary	Fisheries	0831
49	the late of	Veterinary	0841
-	Health and	Dental studies	0911
51	Welfare	Medicine	0912
52 53		Nursing and midwifery	0913
_		Medical diagnostic and treatment technology	0914
54 55		Therapy and rehabilitation Pharmacy	0915 0916
55		Care of the elderly and disabled adults	0916
50		Care of the elderly and disabled adults Child care and youth services	0921
58	1	Social work and counselling	0922
59	Services	Domestic services	1011
60		Hair and beauty services	1012
61	1	Hotels, restaurants and catering	1012
62	1	Sports	1013
63	1	Travel, tourism and leisure	1015
64	1	Community sanitation	1021
65	1	Occupational health and safety	1022
66	1	Military and defence	1031
67	1	Protection of persons and property	1032
68	1	Transport services	1041
00	L	in an applie del titred	1041

For classification details:

Updated July 2020

http://uis.unesco.org/sites/default/files/documents/intern ational-standard-classification-of-education-fields-ofeducation-and-training-2013-detailed-field-descriptions-2015-en.pdf

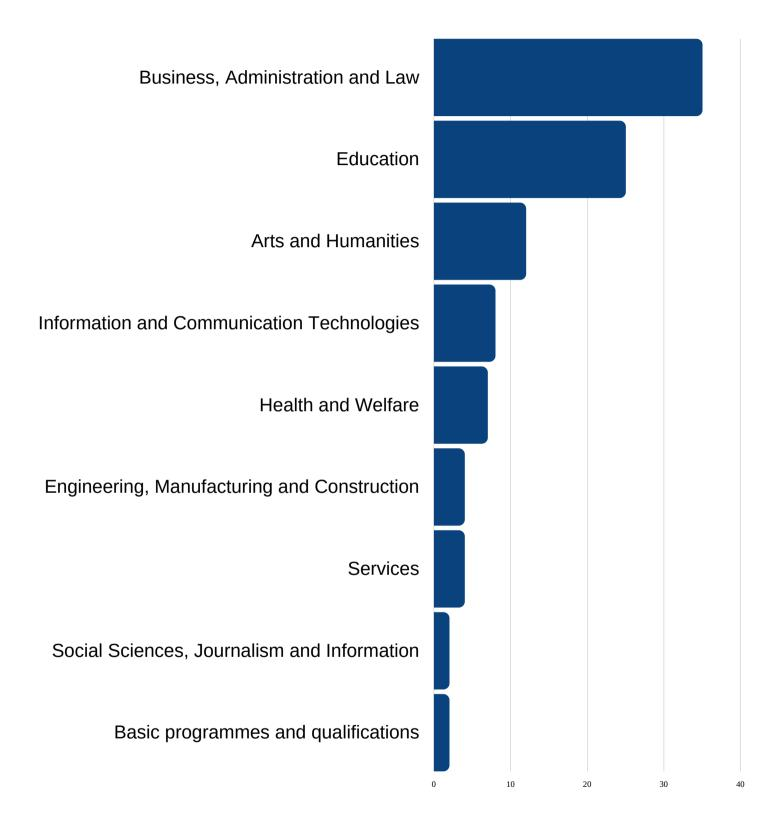
2.1 FOREIGN EMPLOYMENT IN THE COUNTRY BY FIELD OF EMPLOYMENT



Data gathered from Ministry of Economic Development, 2019

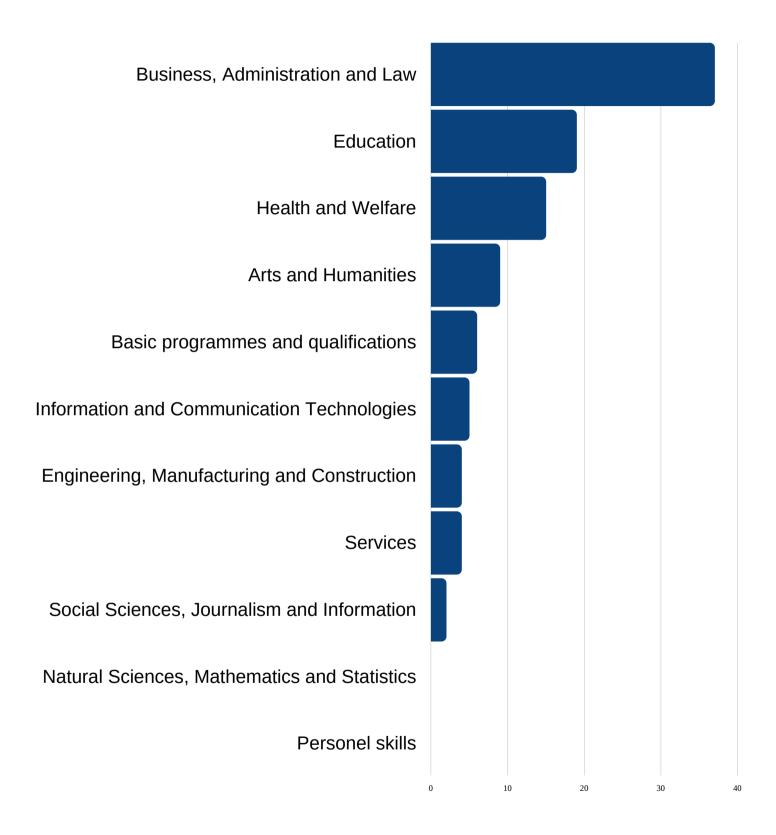
Between 2013 and 2018 there were 79,572 foreign workers employed in service sector Between 2013 and 2018 there were 73,588 foreign workers employed in Engineering, manufacturing and construction sector

2.2 PROGRAMMES OFFERED BY HIGHER EDUCATION INSTITUTIONS BY FIELD OF STUDY



Results based on Annual Higher Education Statistics 2019, Ministry of Higher Education

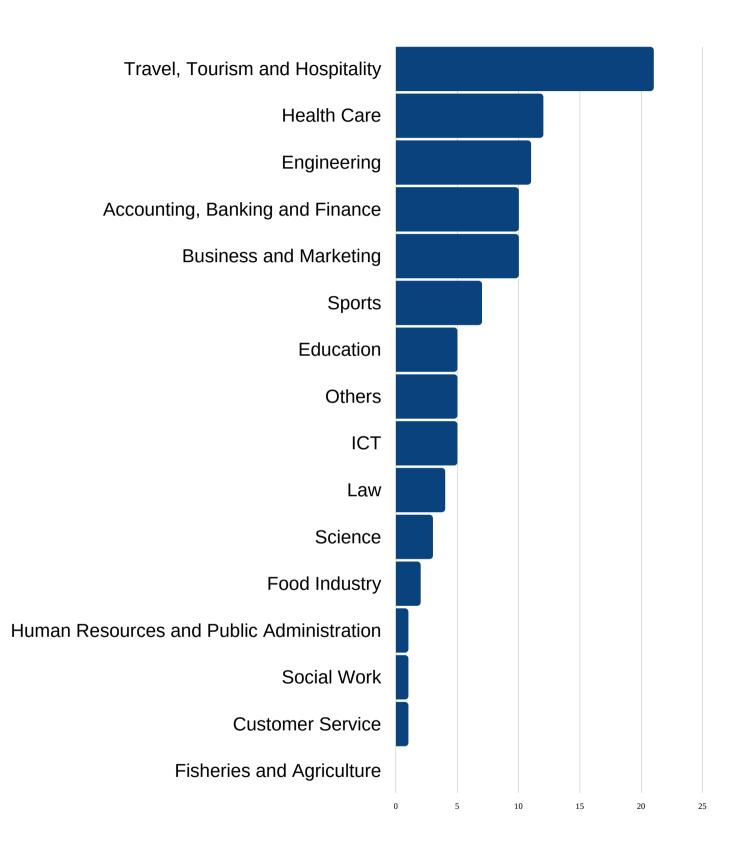
2.3 STUDENT ENROLLMENT IN HIGHER EDUCATION BY FIELD OF STUDY



Results based on Annual Higher Education Statistics 2019, Ministry of Higher Education

PAGE 6

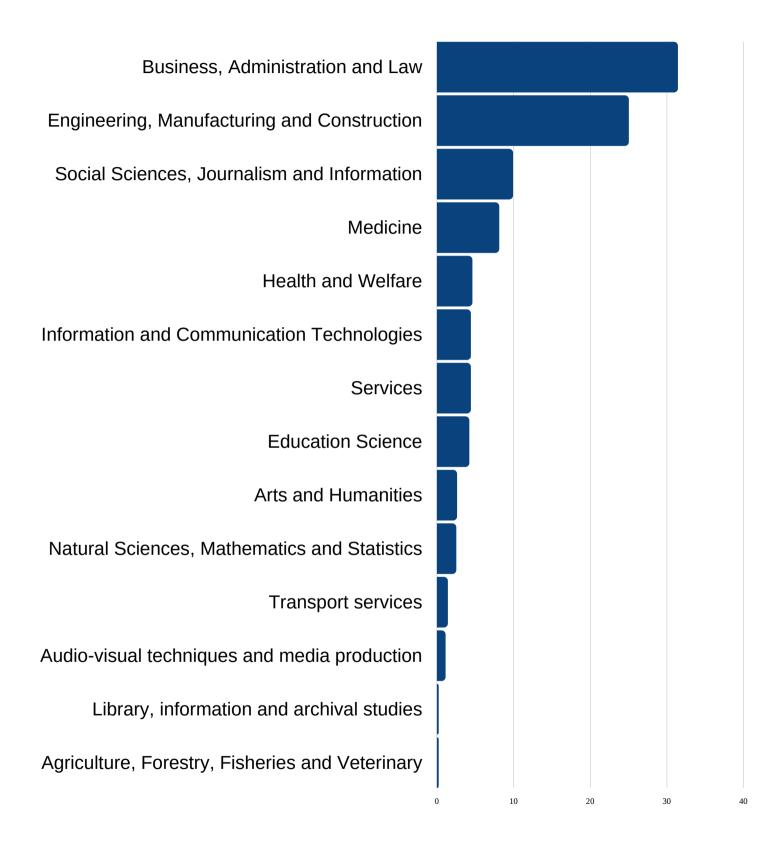
2.4 PROSPECTIVE STUDENTS' INTEREST BY FIELD OF STUDY



Results based on a study conducted by Ministry of Higher Education to analyze school leavers career interests, 2020

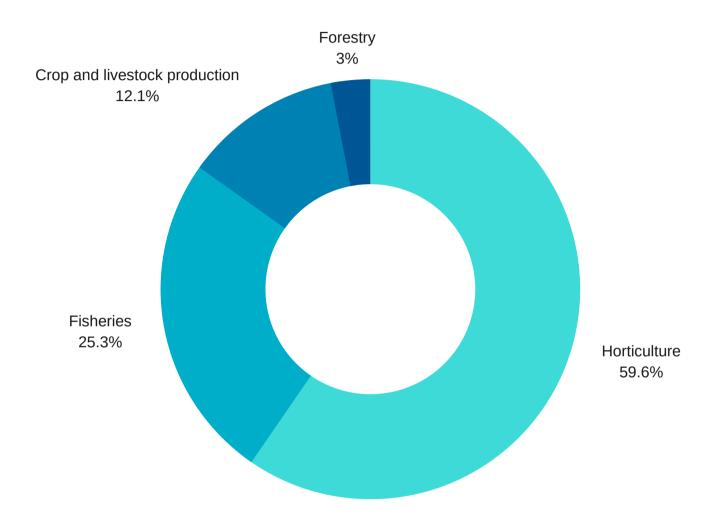
2.5 STUDENT REQUESTS FOR HIGHER EDUCATION LOAN BY FIELD OF STUDY

PAGE 7



Based on the data in the year 2018 and 2019, Ministry of Higher Education

3.1 FOREIGN EMPLOYMENT BY FIELD: AGRICULTURE, FORESTRY, FISHERIES AND VETERINARY



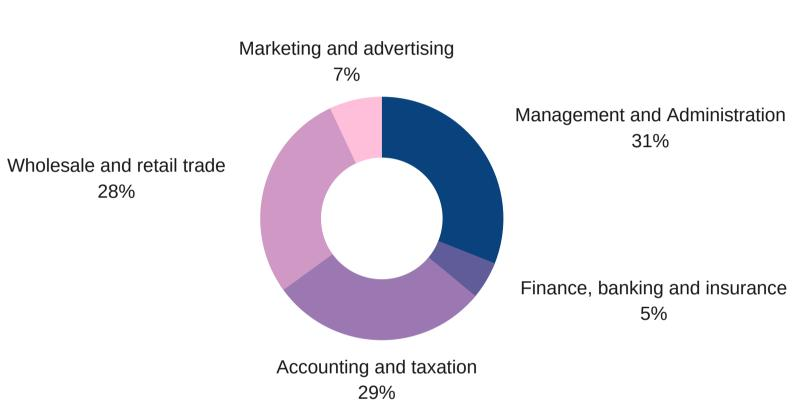
Between 2013 and 2018 there were 1392 foreign workers employed in the field of Agriculture, Forestry, Fisheries and Veterinary.

3.2 FOREIGN EMPLOYMENT BY FIELD: ARTS AND HUMANITIES

Fashion, interior and industrial design					
Music and performing arts					
Language acquisition					
Audio-visual techniques and media production					
Handicraft					
Fine arts					
	0	25	50	75	100

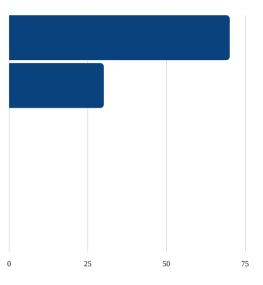
Between 2013 and 2018 there were 1923 foreign workers employed in the field of Arts and Humanities.

3.3 FOREIGN EMPLOYMENT BY FIELD: BUSINESS, ADMINISTRATION AND LAW



Between 2013 and 2018 there were 4422 foreign workers employed in the field of Business, Administration and Law

3.4 FOREIGN EMPLOYMENT BY FIELD: EDUCATION



Teacher training with subject specialization Teacher training without subject specialization Education science Training for pre-school teachers Teacher training for children with special needs

> Between 2013 and 2018 there were 3342 foreign workers employed in the field of Education

3.5 FOREIGN EMPLOYMENT BY FIELD: ENGINEERING, MANUFACTURING AND CONSTRUCTION

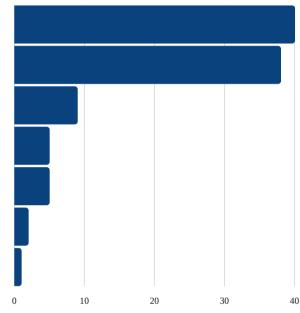
0

Ī				
Ĩ				
•				
	20	40	60	80

Building and civil engineering Materials (glass, paper, plastic and wood) Motor vehicles, ships and aircraft Mechanics and metal trades Electricity and energy Food processing Electronics and automation Architecture and town planning Chemical engineering and processes

> Between 2013 and 2018 there were 61214 foreign workers employed in the field of Engineering, Manufacturing and Construction.

3.6 FOREIGN EMPLOYMENT BY FIELD: HEALTH AND WELFARE

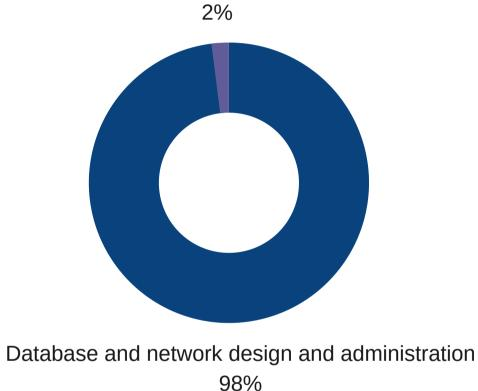


Nursing and midwifery Medicine Medical diagnostic and treatment technology Pharmacy Child care and youth services Dental studies Therapy and rehabilitation

> Between 2013 and 2018 there were 3135 foreign workers employed in the field of Health and Welfare.


3.7 FOREIGN EMPLOYMENT BY FIELD: INFORMATION AND COMMUNICATION TECHNOLOGIES

Software and applications development and analysis



Between 2013 and 2018 there were 222 foreign workers employed in the field of Information and Communication Technologies.

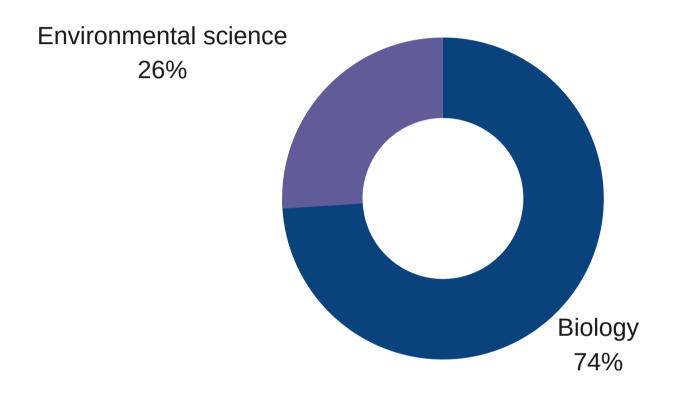
3.8 FOREIGN EMPLOYMENT BY FIELD: LIBRARY, INFORMATION AND ARCHIVAL STUDIES



Museum studies 100%

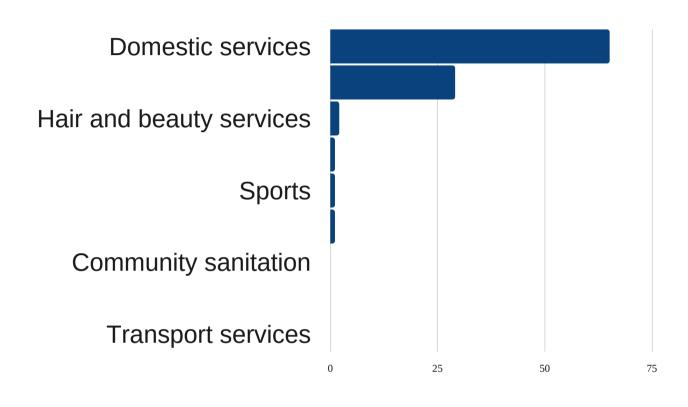
Between 2013 and 2018 there were 1 foreign worker employed in the field of Library, Information and Archival studies.

3.9 FOREIGN EMPLOYMENT BY FIELD: NATURAL SCIENCES, MATHEMATICS AND STATISTICS



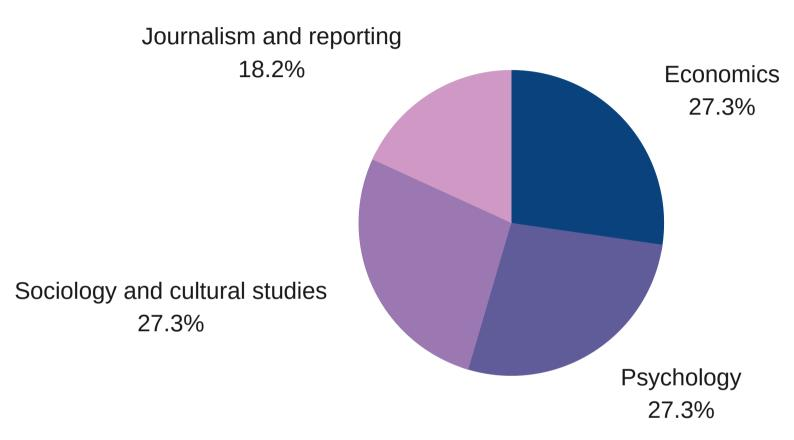
Between 2013 and 2018 there were 15 foreign workers employed in the field of Natural sciences, Mathematics and Statistics.

3.10 FOREIGN EMPLOYMENT BY FIELD: SERVICES




Between 2013 and 2018 there were 61779 foreign workers employed in the field of Services.

3.11 FOREIGN EMPLOYMENT BY FIELD: SOCIAL SCIENCES, JOURNALISM AND INFORMATION



Between 2013 and 2018 there were 10 foreign workers employed in the field of Social sciences, Journalism and Information

3.12 FOREIGN EMPLOYMENT BY FIELD: WORK SKILLS



Work skills 100%

Between 2013 and 2018 there were 1248 foreign workers employed in the field of Work skills.

	А	В	С	D	E	F	G
1	SCOPE FOR PROGRAMME DIVERSIFICATION AND ADDRESSING NATIONAL TRAINING NEEDS						
2	1	2	3	4	5	6	7
3	FIELD OF EDUCATION AND TRAINING	IN NATIONAL TRAINING NEEDS REQUIREMEN T	RANK BY FOREIGN EMPLOYMENT (1 BEING HIGHEST EMPLOYED FIELD, 58 BEING LOWEST EMPLOYED FIELD)	HEIS (1 BEING		RANK BY STUDENTS' INTEREST IN THE FIELD (1 BEING HIGHEST INTEREST, 17 BEING LOWEST INTEREST)	RANK BY STUDENTS' REQUEST FOR HELS (1 BEING HIGHEST REQUEST, 30 BEING LOWEST REQUEST)
4	Building and civil engineering	YES	1	33	HIGH	3	1
5	Domestic services	YES	2	42	HIGH	17	30
6	Hotel, restaurants and catering	YES	3	44	HIGH	12	30
7	Materials (glass, paper, plastic and wood) Motor vehicles, ships and aircraft	YES	4 5	40 44	HIGH HIGH	17 17	30 30
8 9	Mechanics and metal trades	YES	6	38	HIGH	17	30
_	Wholesale and retail trade	YES	13	44	HIGH	17	30
11	Hair and beauty services	YES	14	44	HIGH	17	30
-	Medicine	YES	16	34	HIGH	2	9
13	Horticulture	YES	17	44	HIGH	17	30
14	Protection of persons and property	YES	21	43	HIGH	17	30
	Fisheries	YES	23	44	HIGH	17	30
	Medical diagnostic and treatment technology	YES	25	35	HIGH	17	30
17	Electronics and automation	YES	28	44 44	HIGH	17 17	30
18 19	Crop and livestock production Architecture and town planning	YES	29 30	44 44	HIGH HIGH	17	30 12
_	Child care and youth services	YES	32	44	HIGH	17	30
20	Music and performing arts	YES	34	44	HIGH	17	30
22	Dental studies	YES	35	44	HIGH	17	20
_	Forestry	YES	36	44	HIGH	17	30
24	Therapy and rehabilitation	YES	40	41	HIGH	17	6
25	Handicrafts	YES	41	44	HIGH	17	30
-	Biology	YES	42	36	HIGH	17	30
27	Occupational health and safety	YES	43	44	HIGH	17	30
28 29	Education science Environmental science	YES YES	44 48	44 44	HIGH HIGH	17 17	30 14
-	Veterinary	YES	48 50	44	HIGH	17	28
31	Fine arts	YES	51	44	HIGH	17	17
_	Economics	YES	52	44	HIGH	17	15
_	Sociology and cultural studies	YES	54	44	HIGH	17	21
34	Library, information and archival studies	YES	55	44	HIGH	17	27
35	Transport services	YES	57	44	HIGH	17	30
36	Biochemistry	YES	58	44	HIGH	17	13
_	Environment protection technology	YES	58	44		17	25
_	History and archeology Specialisms in management and administration	YES YES	58 58	44 44	HIGH HIGH	17 17	30 30
	Specialisms in Hanagement and administration Specialisms in Law	YES	58 58	44	HIGH	17	30
_	Chemistry	YES	58	44	HIGH	17	30
	Physics	YES	58	44	HIGH	17	30
_	Mathematics	YES	58	44	HIGH	17	30
44	Statistics	YES	58	44	HIGH	17	30
-	Care of the elderly and disabled adults	YES	58	44	HIGH	17	30
_	Military and defence	YES	58	44	HIGH	17	30
47	Motor vehicles, ships and aircrafts	YES	58	39	HIGH	17	3
-	Earth science Political science and civics	YES	58 58	37 32	HIGH HIGH	11 17	30 29
	Political science and civics Philosophy and ethics	YES	58 58	32	HIGH	17	30
	Fashion, interior and industrial design	YES	58 8	24	MEDIUM	17	22
52	Travel, tourism and leisure	YES	8 19	15	MEDIUM	1	10
	Sports	YES	20	17	MEDIUM	17	26
	Food processing	YES	22	28	MEDIUM	17	30
55	Finance, banking and insurance	YES	26	20	MEDIUM	17	11
	Pharmacy	YES	31	18	MEDIUM	17	30
	Community sanitation	YES	33	29	MEDIUM	17	30
	Chemical engineering and processes	YES		27	MEDIUM	17	30
_	Teacher training for children with special needs	YES	45	16	MEDIUM	17	30
60	Software and applications development and analysis	YES	47	23	MEDIUM	17	30

	А	В	С	D	E	F	G	
61	Journalism and reporting	YES	56	25	MEDIUM	17	19	
62	Hotels, restaurants and catering	YES	58	22	MEDIUM	6	23	
63	Literature and linguistics	YES	58	21	MEDIUM	17	30	
64	Social work and counselling	YES	58	19	MEDIUM	14	30	
65	Teacher training with subject specialization	YES	7	3	LOW	7	8	
66	Electricity and energy	YES	9	11	LOW	17	30	
67	Work skills	YES	10	12	LOW	15	30	
68	Accounting and taxation	YES	12	6	LOW	17	5	
69	Nursing and midwifery	YES	15	7	LOW	17	16	
70	Database and network design and administration	YES	27	4	LOW	9	7	
71	Language acquisition	YES	38	10	LOW	17	30	
72	Audio-visual techniques and media production	YES	39	13	LOW	17	18	
73	Psychology	YES	53	14	LOW	17	30	
74	Religion and theology	YES	58	5	LOW	17	24	
	Marketing and advertising	NO	24	26	MEDIUM	5	30	
76	Management and Administration	NO	11	1	LOW	4	2	
	Teacher training without subject specialization	NO	18	2	LOW	17	30	
78	Training for pre-school teachers	NO	46	9	LOW	17	30	
79	Law	NO	49	8	LOW	10	4	
80	Others	NO	58	30	HIGH	8	30	
81								
82								
83	FOOTNOTES:							
	1. FIELD OF EDUCATION AND TRAINING CLASSIFIED BY ISCED CL							
	2. FIELD OF EDUCATION AND TRAINING CATEGORIZED BY REPRE		NATIONAL TRAININ	G NEEDS				
	YES- INDICATING THIS IS A FIELD IN THE NATIONAL TRAINING N							
	NO- INDICATING IT IS NOT A FIELD IN THE NATIONAL TRAINING	NEEDS						
	3. RANK BY FOREIGN EMPLOYMENT CATEGORY (1 TO 58)							
	1 BEING HIGHEST EMPLOYED CATEGORY BY FOREIGNERS AND 5				RS			
	4. RANK OF PROGRAMMES OFFERED BY HEIS (1 BEING MOST OF			RED)				
_								
-								
_	93 1-15 LOW PRIORITY							
	15-30 MEDIUM PRIORITY							
	95 30-44 HIGH PRIORITY							
	96 6. RANK BY STUDENTS' INTEREST IN THE FIELD (1 BEING HIGHEST INTEREST, 17 BEING LOWEST INTEREST)							
98	98 HELS (HIGHER EDUCATION LOAN SCHEME)							